


# 6-Channel Particle Meter

## Advanced Environmental Instrumentation

Harnessing the Power of Mobile Computing







### Features:

- View / Log 6 Particle Sizes Simultaneously
- Display μg/m3 in Mass Concentration Mode as PM0.5, PM1.0, PM2.5, PM5.0, PM10, and TPM
- Display 0.3 to 0.5 μm, 0.5 to 1.0 μm, 1.0 to 2.5 μm, 2.5 to 5.0 μm, 5.0 to 10.0 μm, 10.0 to 25 μm counts
- View / Log as differential or cumulative
- Precision Pump (internal) for highly accurate 0.1 CFM (2.83 LPM) Flow Rate
- Rapid Counts for tracking particle sources
- Removable / Rechargeable Li-Ion battery
- Optional Temp, %RH probe
- Internal Audible Alarm
- Belt clip for walk-thru surveys or attachment to tripod or to GrayWolf cases
- On-board Memory (stores 3,000 samples)
- Use as a stand-alone or interface to GrayWolf's AdvancedSense® Meters, WolfSense® Mobile enabled Smartphones, or WolfSense LAP enabled Windows devices for enhanced logging and expanded features
- Optional Wi-Fi, GrayWolfLive® Cloud logging and remote access
- Supplied with GrayWolf's WolfSense PC Software for data download and analysis
- Proven reliability since 2007
- 2-Year Warranty

### Benefits:

- Easy to Use (User-Friendly Interface)
- Expands your GrayWolf parameters, all simultaneously displayed/logged in one file
- Efficiently Combines Particle Counting and Mass Concentration read-out in one Meter



Use the PC-3016A as a stand-alone laser particle meter, connect to a mobile device/computer, to a sophisticated AdvancedSense system, or to the cloud for simultaneous interface with GrayWolf's DirectSense probes.

- Ergonomically designed and lightweight, the PC-3016A is tried-and-true, offered by GrayWolf (and improved upon) since 2007.
- Easily download data from the PC-3016A
   using the included WolfSense PC Software to
   create high quality trend/bar graphs/tables. Use
   WolfSense's advanced organizational features,
   or simply export as .csv files.
- Optionally add Advanced Report Generator software for extremely efficient, automated reporting of particle count/concentration data.
- Offering 6 channels of simultaneous particle counting, the PC-3016A displays both cumulative and differential particle count data on its easy-to-read 3.5" (8.9 cm) color touch screen.
- Display/Log readings in particle counts and/ or calculated mass concentration (µg/m3), including PM1.0, PM2.5, PM10, TPM and more.
- Monitor particulate levels, even in those "hard-to-reach" areas where two-handed operation is unsafe.

# GRAYWOLF<sup>®</sup> SENSING SOLUTIONS PH. 1-203-402-0477

EMAIL: SALESTEAM@ GRAYWOLFSENSING.COM

WEBSITE: WWW.GRAYWOLFSENSING.COM

### GRAYWOLF

### 6-channel Particle Meter



### SPECIFICATIONS:

Size Range: 0.3 - 25.0 µm+ (145 µm max into inlet)

Channel Sizes: 0.3, 0.5, 1.0, 2.5, 5.0, 10.0  $\mu m$  Optional: inquire about other size cuts (Particle Count only)

Flow Rate: 0.1 CFM (2.83 LPM)

Counting Efficiency: 50% @ 0.3  $\mu$ m; 100% for Particles >0.45  $\mu$ m (per ISO 21501-4)

Laser Source: Extreme Life Laser Diode with >20 Years MTTF

Zero Count Level: <1 Count / 5 minutes (per JIS B 9921 spec and ISO 21501-4 annex C)

Concentration Limits: 8,000,000 Particles / ft³ @ 10% Coincidence Loss Suitable

Calibration: Meets ISO 21501-4 Calibration and accredited ISO 17025 using NIST Traceable PSL Spheres, DMA and Condensation Particle Counter

Count Modes: Automatic, Manual, Beep, Mass Concentration, Cumulative/Differential

Data Storage (on-board): 3,000 Sample Records, Rotating Buffer (includes particle and environmental data, plus alphanumeric location and time). Connect to GrayWolf device for far greater memory.

Communication Modes: RS232 converted to USB (via included RJ-45 to USB cable) for PCs or Printers. RS232 to AdvancedSense, or tablet/PC w/GrayWolf cable/software.

Touch Screen Display: 3.5" (8.89cm, Color TFT)

Alarms: Internal, Adjustable Alarm on Counts, Low Battery, Sensor Failure

Sample Inlet: Isokinetic Sampling Probe

Sample Outlet: Internally Filtered to HEPA Standards (>99.97% @  $0.3\mu m$ )

Vacuum Source: Internal Pump, Automatic Flow Control

Enclosure: High Impact Injection Molded Plastic (with handle)

Power: External 100-240V, 50-60Hz Power Supply (12VDC, 1.25A)

Battery: Li-Ion, Removable & Rechargeable

Dimensions:  $8.75"(1) \times 5.0"(w) \times 2.8"(h)$ , 4.4"(h) w/handle ( $22.2 \times 12.7 \times 7.1$  cm, 11.2 cm w/handle)

Weight: 2.2lb (1kg)

Languages: English (U.S.), Deutsch, Espanol, Italiano, Français, Russian (plus Japanese, Korean or Chinese upon request)

Warranty: 2 years on instrument, I year on accessories

### **Environmental Conditions:**

Operating: 50°F to 104°F (10°C to 40°C) / 20% RH to 95% RH non-condensing

Storage: 14°F to 122°F (-10°C to 50°C) / Up to 98% RH non-condensing

Isokinetic Sample Probe (direct mount), Purge (zeroing) Filter, Removable Li-Ion Battery, 100/240V AC charger/adapter, Belt Clip, GrayWolf's WolfSense PC Data Download and Reporting Software, Operating manual on thumb drive.

### **OPTIONS:**

PC-GW6ADSL-KIT also includes PCC-GW6 hardshell carrying case and mobile PC interface cable, for connection to Tablet/Laptop/Desktop PCs to utilize WolfSense PC or optional WolfSense LAP

PC-GW6-RHCF Temp, %RH Probe 0-150°F (-17.8 - 65.6°C), +/- 1.8°F (1.0°C), 0-100% (non-condensing), +/-5% RH

WOLFRADIO-XM-3016 Bluetooth LE and Wi-Fi module. 4.25"(I)  $\times$  1.5"(w)  $\times$  1"(h), (10.8  $\times$  3.7  $\times$  2.5 cm)

GRAYWOLFLIVE Cloud Data Access/Logging Software

WS-ARG-ST WolfSense ARG Advanced, Automated Reporting Software

PCC-GW6 Hardshell case. Dimensions: 15" x 13" x 7" (38.1cm x 33.0cm x 17.8cm)

PCC-36P Hard-shell Security case with foam cutouts for AdvancedSense meter, sensor exposure for DSII probe plus space & inlet exposure for internal PC-3016

AD-L71M-PC3016 Cable for interfacing PC-3016A to AdvancedSense Meter

WS-LAP WolfSense app for WIN 8/10/11 tablet/laptop/PC interface

GrayWolf Sensing Solutions reserves the right to change specifications without notice.



### 



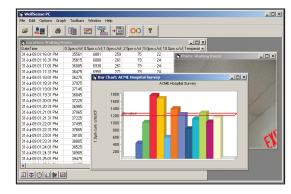
Optional PC-GW6-RHCF %RH, °F/°C probe (for PC-3016A, removable)



### Example $\triangle$

AdvancedSense XM Screen (connect to PC-3016A via cable or Bluetooth, shown with additional DSII probe readings)


Optional WOLFRADIO-XM-3016 wireless module adds Bluetooth and Wi-Fi (for WolfOS, Android, iOS, and cloud connectivity)



Example WolfSense

PC Screen data transfer & analysis software (supplied as standard)

Example WolfSense ARG report (optional automated report generation software)



### **GRAYWOLF®** SENSING SOLUTIONS

6 RESEARCH DRIVE (WORLDWIDE HEADQUARTERS) SHELTON, CT 06484 USA

PH. (1) 203-402-0477 800-218-7997 EMAIL: SALESTEAM@GRAYWOLFSENSING.COM

WWW.GRAYWOLFSENSING.COM

### **GRAYWOLF** SENSING SOLUTIONS

ANNACOTTY INDUSTRIAL PARK, UNIT 1C ANNACOTTY, COUNTY LIMERICK IRELAND V94 PR2Y Рн. (353) 61358044